SEM315

► HART® PROTOCOL

UNIVERSAL INPUT

> SENSOR BURNOUT DETECT

> ISOLATION TO 500 VAC

> 10 YEAR WARRANTY



INTRODUCTION

The SEM315 has full HART communications protocol which allows the user to quickly and easily down-load information or interrogate the device enabling the following:

- Simple re-ranging of sensor type and range.
- · Easy on site re-calibration.
- · Self documentation.
- Operation with proprietary software packages such as AMS Plant Web™ and Cornerstone™.
- Remote configuration on the (4 to 20) mA loop with a hand held communicator or with a PC & HART modem.
- Online Digital communication concurrent with a (4 to 20) mA Analogue signal.

All the standard HART universal and common usage commands are fully implemented, with other device specific commands that enable access to the enhanced performance parameters of the SEM315.

ENHANCED FEATURES

Some of the enhanced SEM315 features are as follows:

SENSOR REFERENCING

The SEM315 sensor referencing via the Windows based M-Config software allows for close matching to a known reference sensor eliminating possible sensor errors.

USER CALIBRATION

In addition to sensor referencing, user offset and current output trimming is possible via the HART commands.

CUSTOM LINEARISATION

The [X]*1 facility allows the SEM315 to be programmed with a custom linearisation to suit non standard sensors or sensors with unusual or unique characteristics. Consult the sales office for details.

SENSOR BURN OUT DETECTION

If any sensor wire is broken or becomes disconnected the SEM315 output will automatically go to its user defined level (upscale or downscale). This happens irrespectively of which wire is broken.

OUTPUT CURRENT PRESET

For ease of system calibration and commissioning the output can be set to a pre-defined level anywhere the (4 to 20) mA range.

Hart® Registered trademark of the HART Communication Foundation.

CONFIGURATION





SPECIFICATIONS @20°C

Pt100, Thermocouple, mV Input Types or Slidewire. (Ni100, via

Custom[X]*1 facility) Linearisation

Time Constant (Filter off) 0.5 s (to 90 % of final value)

Filter Factor Off/selectable

between 1 and 32 seconds/

or Adaptive

Warm-up Time 120 s to full accuracy Input/Output Breakdown Isolation 500 VAC tested to 3000 VAC RTD Excitation Current Re-calibration Interval

to less than twice published

1 year, to maintain accuracy Thermal Drift 7ero to published specification.

5 years, to maintain accuracy

specification.

ENVIRONMENTAL


(-40 to 85) °C Operating Range (-50 to 85) °C Storage Temperature

Humidity Range (0 to 95) % non condensing

APPROVALS

BS EN61326:1998 FMC

OUTPUT



Max Output Load [(Vsupply -10)/21.5] KW, 250 Ω

> minimum loop load. Supply voltages over 30 V a minimum loop load of 500 Ω is necessary.

Burnout Levels Low 3.75 mA, High 21.5 mA Input Out of Range Low 3.8 mA, High 20.5 mA Output Range (4 to 20) mA, Min. 3.75 mA,

Maximum 21.5 mA

Accuracy \pm 5 μA Thermal Drift $1 \,\mu\text{A}/\,^{\circ}\text{C}$ (10 to 40) VDC Supply Voltage Supply Voltage Effect $0.2 \, \mu A/V$

Hart TrimDac function available.

ENCLOSURE

Material ΔRS

Flammability SEI UL94-V0

INPUT SENSORS & RANGES

Pt100 (RTD) 2, 3 OR 4 WIRE

Sensor Range (-200 to -850) $^{\circ}\text{C}$ [18 to 390 Ω]

Minimum Span 25 °C

BS EN 60751/BS 1904/ DIN 43760/JIS1604/ CUSTOM [X]*1

Max. Lead Resistance $50~\Omega$ per leg (balanced for 3 wire)

 $0.01 \% FRI^{*3} \pm 0.07 \% rdg$ Basic Measurement Accuracy*2

(300 to 500) μA 0.008 °C/°C Span 0.01 %/°C

THERMOCOUPLE

Range °C Minimum span °C Type Type K -200 to 1370 Type J -200 to 1200 50 -210 to 400 25 Type T -10 to 1760 100 Type R Type S -10 to 1760 100 Type E -200 to 1000 50 Type L -100 to 600 25 -180 to 1300 Type N 50 Others Custom*1

BS EN 60584-01/ Linearisation BS 4937/ IEC 584-1

0.04 %FRI*3 ± 0.04 % rdg or Basic Measurement Accuracy*2 0.5 °C (whichever is greater)

Cold Junction \pm 0.5 °C tracking 0.05 °C / °C

range (-40 to 85) °C

Thermal Drift 0.01 %/°C Span

MILLIVOLTS

Voltage source Input Range (-10 to 75) mV Characterisation Linear, Custom [X]*1 Minimum Span 5 mV

Basic Measurement Accuracy*2

 \pm 10 μ V \pm 0.07 % rdg Input Impedance 10 M Ω

0.1 μV/°C Thermal Drift Zero 0.01 %/°C Span

SLIDEWIRE

3 wire potentiometer (10 to 390) Ω end to end Resistance Range

(Larger values can be accommodated with an external resistor)

Range (0 to 100) % Characterisation Linear, Custom [X]*1 Minimum Span*5 5 % of FRI*3 Thermal Drift 0.005 % of Span/°C Zero 0.01 %/°C Span

Basic Measurement Accuracy*2 0.1 % of FRI*3

- 1. Customer linearisation is available pre-programmed at the factory, contact sales office for details.
- Basic Measurement Accuracy includes the effects of calibration, linearisation and repeatability.
- 3. FRI = Full Range Input



M-CONFIG SOFTWARE

COMMUNICATING WITH THE SEM315 HART TRANSMITTERS

The SEM315 can communicate digitally, concurrent with the analogue (4 to 20) mA output signal. This can be achieved in a number of ways namely:

- Proprietary hand held communicator.
- PLC's, DCS's etc with HART interface.
- PC Computers using M-Config and a HART modem.

COMMUNICATING WITH A HAND HELD COMMUNICATOR

The SEM315 will communicate with any proprietary HART communicator and access to all universal commands is available from the communicator. In order to access all the parameters available, the communicator must have the correct HART Device Description (DD) installed.

COMMUNICATING WITH PLC'S OR DCS'S

Any system that supports HART field devices using such software packages as AMS-Plant Web $^{\rm IM}$ or Cornerstone $^{\rm IM}$ will communicate with the SEM315 enabling access to advanced system features such as self documentation and diagnostics. The correct DD must be installed for full access to all parameters.

COMMUNICATION WITH A PC

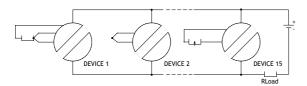
Communication with a PC is easily accomplished by using the HART modem supplied with the communications kit, and M-Config software. M-Config is the menu-driven software product from Status Instruments which runs under Windows and enables the following functions to be quickly and easily performed:

- Change sensor type, range, select burnout direction, filter (damping), factor.
- Set tag numbers, assembly numbers, calibration details, messages etc.
- Print or save to file all relevant documentary information.
- Read next calibration date.
- Perform basic calibration (TrimDac, user offset).
- Monitor sensor status and read transmitter diagnostics.
- Real-time reading of process variable.
- Supports up to 15 devices in multi-drop mode.

M-Config software is very 'User-friendly' and can be used immediately without extensive training. The user is guided through a series of simple menu screens where the information is clearly and logically represented. It is available as a free download on www.status.co.uk

MULTIDROP HART

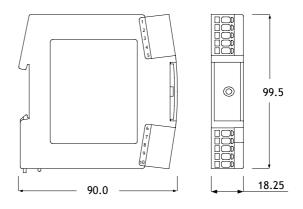
As well as operating in standard mode the SEM315 supports HART Multidrop mode whereby up to 15 devices can be connected to the same pair of wires enabling full digital functionality with each device.



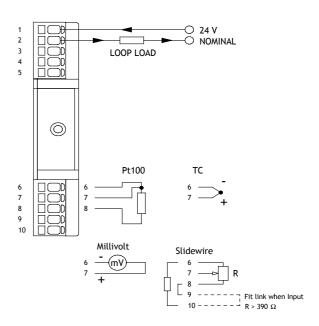
*In multi-drop mode the current output is set at 4 mA.

MECHANICAL DETAILS

(All dimensions in mm)



CONNECTIONS





ASSOCIATED PRODUCTS:

SEM104 The SEM104 is a low cost (4 to 20) mA

transmitter for use with standard Pt100 platinum resistance sensors in the size of a

standard DIN terminal block.

SEM205P SEM205P is a second generation "Smart" Head

Mount temperature transmitter which accepts Pt100 temperature sensors and generates an industry standard (4 to 20) mA transmission

signal.

SEM210 SEM210 is a second generation "Smart" Head

Mount temperature transmitter which accepts most commonly used temperature sensors (also slide-wire sensors or mV inputs) and generates an industry standard (4 to 20) mA transmission

signal.

SEM1000 Analogue signal Isolator

SEM1020 Loop Booster

SEM1100 Line powered process isolator

SEM1200 Signal Splitter SEM1300 Power supply unit

SEM1400 Loop powered trip amplifiers

SEM1503/1504 Pt100 transmitters
SEM1500TC Isolating TC transmitter

DM600 The DM600 series of Battery Powered Field

Indicators accept either a RTD sensor or a thermocouple sensor, depending upon the model, and displays the temperature on a 4

digit LCD display.

DM700 The DM700 series is a 4 Digit LED Loop Powered

Field Indicator. It is available with a choice of (4 to 20) mA, RTD or Thermocouple input.

SENSORS A complete range of sensors and accessories

are available:

- Platinum resistance temperature detectors
- Thermocouples
- Thermistors

ORDER CODE

SEM315

Universal DIN rail transmitter with HART communication

M-CONFIG

Software and manual for the RCP2 Comms Kit are available free from

www.status.co.uk

RCP2-KIT-UK

Kit* for UK use

RCP2-KIT-EUR

Kit* for European use

RCP2-KIT-USA

Kit* for use in USA/Canada

RCP2-KIT-AUS

Kit* for use in Australia

*Kit comprising; M-CONFIG, PSU, CONFIG-03, HART modem



Tel: +44 (0)1684 296818 Fax: +44 (0)1684 293746 Email: sales@status.co.uk Website: www.status.co.uk 52-215-2421-01 Issue 01

