SMART UNIVERSAL TEMPERATURE TRANSMITTER

SEM210 SERIES

UNIVERSAL INPUT, RTD, T/C, mV and SLIDEWIRE

GALVANICALLY ISOLATED

HIGH ACCURACY AND STABILITY

ATEX APPROVED VERSION

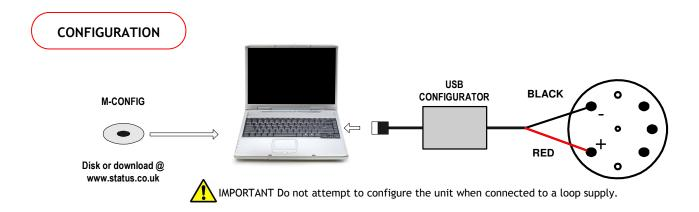


INTRODUCTION

The SEM210 is a second generation 'Smart' Universal input in-head temperature transmitter that accepts RTD, Thermocouple, Potentiometer, Slidewire transducer or Millivolt signal and converts the output to the industry standard (4 to 20) mA transmission signal. The sensor type and range are easily programmed using a PC and our free configuration software download from our web site. Connection from the PC USB port and the SEM210 is made using the USB port powered configurator. This simplifies connection and allows for re-programming or interrogation of the SEM210 while it is installed in the loop or not. Sensors can be changed without the need for re-calibration.

Isolation is a standard feature, removing all ground loop effects as the input is electrically and physically isolated from the loop power supply. The use of two micro-processors results in error free data transmission across the isolation barrier.

The very small size coupled with the versatility of this universal transmitter make it the ideal choice for every temperature measurement application, resulting in lower inventory, greater operational flexibility and, in common with our other products, a low cost of ownership. SEM210X also offers ATEX approved option.



SPECIFICATION @ 20 °C

INPUT SENSORS AND RANGES

RTD (PT100)

Sensor Range (-200 to 850) °C
Minimum Span*1 25 °C
Linearisation BS-EN60751
BS1904
DIN43760
JISC 1604

Basic Measurement Accuracy \pm 0.01 % FRI \pm 0.05 %

reading

 $\label{eq:FRI} FRI = Full \ Range \ Input$ Thermal Drift Zero 0.008 $^{\circ}\text{C/}^{\circ}\text{C}$

Zero 0.008 °C/°C Span 0.01 %/°C

Excitation Current (300 to 550) μ A Maximum Lead Resistance 50 Ω / leg Lead Resistance Effect 0.002 °C/ Ω

THERMOCOUPLE

Sensor Type	Range (°C) * ³	Minimum Span (°C) *1
K	-200 to 1370	50
J	-200 to 1200	50
E	-200 to 1000	50
N	-180 to 1300	50
Т	-210 to 400	25
R	-10 to 1760	100
S	-10 to 1760	100
Ĺ	-100 to 600	50



SMART UNIVERSAL TEMPERATURE TRANSMITTER

THERMOCOUPLE (Continued)

± 0.04 % FRI ± 0.04 % Basic Measurement Accuracy*2 reading or 0.5 °C

(whichever is greater)

FRI = Full Range Input BS 4937/EC 584-3

Linearisation ± 0.5 °C 0.05 °C / °C Cold Junction Error Cold Junction Tracking Cold Junction Range (-40 to 85) °C $0.1~\mu V$ / $^{\circ}C$ Thermal Drift Zero

0.01 % / °C Span

MILLIVOLTS

Input Voltage source (-10 to 75) mV Range Characterisation Linear

Minimum Span*1

Basic Measurement Accuracy*2 ±10 μV ±0.07 % rdg

Input Impedance 10 MΩ Thermal Drift 0.1 μV / °C Zero 0.01 % / °C Span

SLIDEWIRE

Input 3 wire potentiometer Resistance Range (10 to 390) Ω [End to

End] (Larger values

can be

accommodated by fitting an external

resistor)

5 %

Characterisation Linear

Minimum Span*1 Basic Measurement Accuracy*2

0.1 % 0.01 % / °C Temperature Drift

OUTPUT

Output Range (< 3.8 to > 20.2) mA

Max Output 23 mA Accuracy \pm 5 μA Voltage Effect 0.2 μA / V Thermal Drift 1 μA / °C Supply Voltage (10 to 35) V

[(V supply -10)/20] KΩ Max. Output Load

(700 Ω @ 24 V)

GENERAL SPECIFICATION

Input/Output Breakdown Isolation

Update Time

Filter Factor

Warm up

Stability

500 V AC rms 250 mS maximum Response Time (Filter OFF) < 1 s

Programmable: Off, 2 s, 10 s or Adaptive

120 s to full accuracy 0.1 % FRI or 0.1 °C/year FRI = Full Range Input

APPROVALS

EMC BS EN61326

II 1G EEx ia IIC T4-T6 **ATEX** FM (IS Version) IS/I/1/ABCD/T4

ENVIRONMENTAL

Ambient Operating Range (-40 to 85) °C **Ambient Storage Temperature** (-50 to 100) °C (10 to 90) % RH non-Ambient Humidity Range

condensing I.S. Version (0 to 100) % RH **ENCLOSURE**

NORYI tm Material Flammability SEI UL94-V1

COMMUNICATIONS

PC Interface **USB** Connector Maximum Cable Length 1000 m Configurable Parameters Sensor type:

Burnout: °C/°F Output Hi/Lo: Filter: Tag: User offset

*Notes:

Any span may be selected but full accuracy is only guaranteed for spans greater than the

minimum recommended.

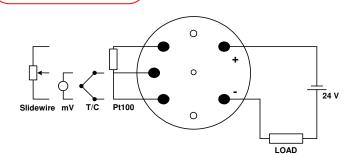
2 Basic Measurement Accuracy includes the effects of calibration, linearisation and

repeatability.

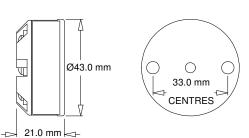
3 Consult thermocouple reference standards for

practical temperature.

CONNECTIONS



MECHANICAL



ORDER CODE: SEM210 SEM210X IS Version:

ASSOCIATED PRODUCTS

ORDER CODES **USB CONFIG-UNIT** USB CONFIGURATOR M-CONFIG Software 48-605-1150-06 F0C

Status Instruments Ltd Green Lane Business Park Green Lane, Tewkesbury Gloucestershire, UK GL20 8DE

Tel: +44 (0)1684 296818 Fax: +44 (0)1684 293746 Email: sales@status.co.uk Website: www.status.co.uk D2160-01-04 CN4808 SEM210 Data Sheet

